

CREATING INSPIRATIONAL KITCHENS SINCE 1986

Over the last 30 years we have built an enviable reputation for not only creating beautiful, hand crafted kitchens here in the UK but by offering the kind of customer service that others can only aspire to.

The collection you are looking at here is...

Cucima Colore

...other collections include: English 🐲 Revival TOWN&Country

All our kitchens are constructed using traditional materials and methods with an obsessive attention to detail. We are confident that you will not find comparable kitchen's built quite like this.

That's because our way, we believe, is the best way and that way is the Mereway.















We recognise that we have a vital role in helping to protect the local and global environment and are proud to use a wide range of sustainable products throughout the production process. These include timbers that have been FSC certified or Pan European approved, or have originated from managed forests.

Live life the Mereway



Chose your bok... or a combination of looks.





LASTRA

HANDLE

The Lastra slab door can be used with an extensive range of handles. Please see our extensive range of handles on pages 88 and 89.

FUTURA

The Futura door creates a true handleless look by using a profile available in aluminium, black gloss, white gloss, grey satin, dark bronze satin, copper and dust grey.

Choice of Futura profile finishes






SEGRETO

The Segreto door incorporates a clever 'J' handle to create a visually handleless look and feel.

A kitchen full of choices

Over the next few pages, let us inspire you with some ideas by showing you some of our favourite kitchen presentations where colours, textures and door styles combine to create a truly individual contemporary kitchen.





| Overall look: | CONTEMPORARY FUNCTIONAL KITCHEN |
|----------------|--|
| Door style: | LASTRA |
| Door finish: | SPRINGFIELD DARK OAK |
| Combined with | |
| Door style: | LASTRA |
| Door finish: | DUST GREY SUPERMATT |
| Combined with | |
| Door style 2: | FUTURA With handleless profile: ALUMINIUM |
| Door finish 2: | OXIDISED EMERALD |





Square end base with 'L' shaped door



Light shelf



Feature pocket door drink station



Overall look:CLEAN MODERN FUNCTIONAL KITCHENDoor style:LASTRADoor finish:WHITE GLOSSHandle:BRUSHED NICKEL WRAP OVER HANDLES





Matching worktop goalpost effect





Tall oven housing

Double larder unit



| Overall look: | DRAMATIC AND ENTICING |
|----------------|--|
| Door style 1: | FUTURA With handleless profile: BLACK |
| Door finish 1: | SPRINGFIELD DARK OAK |
| Combined with | |
| Door style 2: | FUTURA With handleless profile: BLACK |
| Door finish 2: | GRAPHITE SUPERMATT |





Light shelf



Square end base with 'L' shaped door

Feature return end veneer unit



Run of tall units



| Overall look: | INSPIRATIONAL AND EXCITING |
|----------------|----------------------------|
| Door style 1: | LASTRA |
| Door finish 1: | PEBBLE GREY |
| Handle: | STAINLESS STEEL UNO HANDL |
| Combined with | |
| | |
| Door style 2: | LASTRA |
| Door finish 2: | DARK SAGE PAINTED VENEER |
| | |

STAINLESS STEEL UNO HANDLE

Handle:





Open veneer shelving

Open end display unit





Open electronic bi-fold unit

| ok |
|-----|
| 9 ' |
| h |
| |
| |

DOK: URBAN AND PRACTICAL /le 1: LASTRA ish 1: NATURAL OAK GALVANISED 'D' HANDLE

Door style 2: LASTRA Handle:

Combined with

Door finish 2: DUST GREY SUPERMATT GALVANISED 'D' HANDLE



| Overall look: | CONTEMPORARY AND PRACTICAL |
|----------------|----------------------------|
| Door style 1: | SEGRETO |
| Door finish 1: | DUST GREY |
| Combined with | |
| Door style 2: | SEGRETO |
| Door finish 2: | WHITE GLOSS |





Hi-line double base with internal drawers




Segreto handle detail



| | CLEAN AND CONTEMPORARY |
|------------------|---|
| Door finish 1: | With handleless profile: DARK BRONZE SATIN SPRINGFIELD LIGHT OAK |
| CONDITION IN CIT | FUTURA |

Door style 1: FUIURA with handleless profile: DARK BRONZE SATIN Door finish 1: OXIDISED AMBER





Dark Bronze Satin Futura grip profile






Feature pocket door utility area

Feature Island



| Overall look: | CLEAN AND CRISP |
|----------------|------------------------------------|
| Door style 1: | LASTRA |
| Door finish 1: | PEARL BASALT |
| Handle: | STAINLESS STEEL OPEN SQUARE HANDLE |
| Combined with | |
| | |

Door style 2:LASTRADoor finish 2:PAPYRUS PAINTED VENEERHandle:STAINLESS STEEL OPEN SQUARE HANDLE







idway storage system





Wooden drawer upgrade with wooden cutlery insert

Curved end base unit



Overall look:URBAN OPEN PLAN LIVINGDoor style:LASTRADoor finish:SEPIA GLADSTONE OAKHandle:BLACK WRAP OVER HANDLE





Aluminium Futura profile



Double base pan drawers

| Overall look: | CLEAN AND CONTEMPORARY |
|----------------|--|
| Door style 1: | FUTURA With handleless profile: ALUMINIUM |
| Door finish 1: | GRAPHITE LINEN |
| Combined with | |

Door style 2: FUTURA With handleless profile: ALUMINIUM Door finish 2: LIGHT GREY MATT



Overall look:CLEAN MODERN FUNCTIONAL KITCHENDoor style:LASTRADoor finish:GREY BARDOLINOHandle:STAINLESS STEEL RAIL HANDLE.









Bronze gloss tall housing unit



Square end feature unit



| Verall look: | STRIKING AND BOLD |
|----------------|---|
| Door style 1: | FUTURA With handleless profile: GREY SATIN |
| Door finish 1: | CONCRETE |
| ombined with | |
| Door style 2: | FUTURA With handleless profile: DARK BROM |
| | |

 Door finish 2:
 TOBACCO OAK





Gun Metal wired glazed feature units





Tall oven housing

Matching worktop goal post effect



| Overall look |
|--------------|
| Door style 1 |
| Door finish |
| Handle: |
| |

Combined with

CONTEMPORARY AND FUNCTIONAL LASTRA sh 1: DARK CROSS-CUT WRAP-OVER HANDLE

Door style 2: LASTRA Door finish 2: CASHMERE GLOSS

Handle: WRAP-OVER HANDLE







| Overall look: |
|----------------|
| Door style 1: |
| Door finish 1: |
| Handle: |
| |

Combined with

BOLD AND ECLECTIC LASTRA COPPER GLOSS BRUSHED NICKEL CYLINDER BAR

Door style 2: LASTRA Door finish 2: TREVISO LIGHT Handle:

BRUSHED NICKEL CYLINDER BAR





Open shelving unit

Veneer curved end shelves





Open shelvin




Cutlery tray with knife block insert

| Overall look: Door style 1: Door finish 1: Handle: | IMPACTFUL AND PRACTICAL LASTRA OAK DARK ALUMINIUM SLIMLINE HANDLE |
|---|--|
| Combined with | |
| Door style 2: | LASTRA |
| Door finish 2: | STONE SILK |
| Handle: | ALUMINIUM SLIMLINE HANDLE |
| also combined with | |
| Door style 3: | LASTRA |

Door finish 3: PUMICE PAINTED VENEER ALUMINIUM SLIMLINE HANDLE

Handle:



| Overall look: | CLEAN AND UBER CONTEMPORA |
|----------------|------------------------------------|
| Door style 1: | FUTURA |
| | With handleless profile: DUST GREY |
| Door finish 1: | INDIGO BLUE SUPERMATT |



| Overall look |
|--------------|
| Door style 1 |
| Door finish |
| Handle: |

Combined with

ook: STRIKING AND BOLD LASTRA ish 1: VINTAGE WRAP-OVER HANDLE

Door style 2: LASTRA Door finish 2: GREY BARDOLINO

Handle: WRAP-OVER HANDLE







Midway storage system

1200mm wide pan drawers





Island with open shelves

Tall oven housing





Segreto handle detail



Peninsula



Fridge and oven housing

 Overall look:
 MODERNISTIC AND CLASSY

 Door style:
 SEGRETO

 Door finish:
 WHITE PAINTED MATT


65



| Overall look: | ELEGANT AND STYLISH |
|----------------|------------------------|
| Door style 1: | LASTRA |
| Door finish 1: | OAK LIGHT |
| Handle: | ANTHRACITE WAVE HANDLE |
| Combined with | |
| Door style 2: | ΙΛςτρλ |
| DOUL STATE 2. | LAJINA |

LASIRA **Door finish 2:** LIGHT GREY GLOSS ANTHRACITE WAVE HANDLE

Handle:






Glazed wall units



Sink drawer unit



| Overall look: Door style 1: | iconic kitchen design FUTURA |
|--------------------------------|---|
| | With handleless profile: COPPER |
| Door finish 1: | OXIDISED AMBER |
| Combined with | |
| Door style 1: | FUTURA With handleless profile: COPPER |
| Door finish 1: | WHITE SUPERMATT |
| Combined with | |
| Door style 1: | FUTURA With handleless profile: COPPER |
| Door finish 1: | GRAPHITE SUPERMATT |





Media furniture



Copper grip profile

Pocket doors

Pull-Out Larder. Easy access to both sides



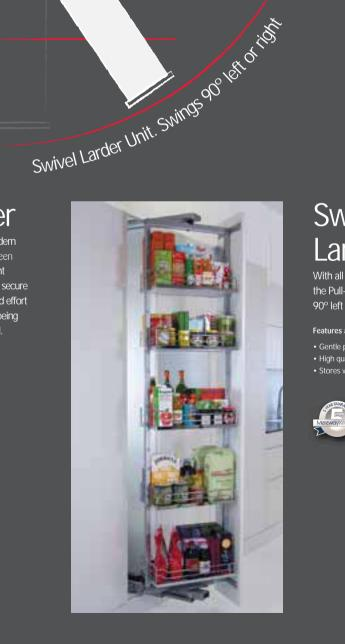
Pull-Out Larder

This is the ideal storage solution for any modern fitted kitchen. All your groceries are easily seen and can be accessed from both sides. Height adjustable drawers glide effortlessly out of a secure unit simply by pulling gently. Saving time and effort this larder avoids the problem of groceries being lost and forgotten at the back of a cupboard.

Features and benefits

- Available in several widths
- Available in several heights
 Available in 4 or 6 non slip basket:
- High quality chrome baskets • Stores weights up to 100kg (100 bags of sugar!)





Swivel Larder Unit

With all the advantages of the Pull-Out Larder, the Pull-Out Swing Larder glides out and swings 90° left or right giving even better access.

Features and benefits

 Gentle pull-out and swing operation which is easy to use High quality mechanism chrome basketsStores weights up to 70kg



storage Larder and Base Unit Solutions



Storage Larder



Full Height Storage Larder

Storage Larder Unit

The Storage Larder Unit provides lots of space for bulk shopping.

Features and benefits

- Fasy three-sided access
- Volumous storage in 5 separate drawers
- Available in various sizes





Tea Towel Pull-Out

Pull-Out Base Units

With the right fitting, narrow gaps can provide a surprising amount of storage space and functionality, so why not put that unused space to practical use.

Features and benefits

- Full extension runners
- A range of accessories available High quality chrome finishes
- 150 wide solutions
- Available in tea towel or storage basket versions



Solutions

Make the best out of storage space that sometimes goes unused.



Cantilever Carousel

The Ultimate Corner makes the most out of wasted storage space from the back of cupboards. The shelves are adjustable and swing out individually and completely so accessing any stored item couldn't be simpler.

Features & benefits

Eliminates unnecessary lifting, bending or reaching
 Integrated soft stop
 Suitable for both highline and drawerline applications
 Load capacity of each shelf is 20kg
 Available to suit 450mm, 500mm and 600mm doors
 A Reddot Design Award winner
 Magic corner consists of 1 frame set and 1 basket set

Carousel Corner

The Carousel Corner is innovative and engineered so you have total control over the rotating movement. The doors fold away gently which make kitchen living very practical.

Features & benefits

Grey anti-slip shelves with chrome wire galleries
 Revolving folding doors
 Height adjustable shelves
 Maximum load capacity: 25kg per shelf





Magic Corner

The Magic Corner fits two complete pull-outs into one corner unit. Pull once gently and both the front pull-out and the rear one move forward into easy reach in one flowing movement.

Features & benefits

Utilise lost space in corner situations
Grey anti-slip shelves with chrome wire galleries
Maximum load capacity 32kg
The frame height allows for taller items in the top basket or installation below a drawer line
Magic corner consists of 1 frame set and 1 basket set





Vertical Swing Up Wall Unit

Ideal for higher wall units. Vertical Swing Up systems give easy access and utilise all of the cabinet space.

Features and benefits

Good access.

Easy to lift.Smooth mechanism with rest position



Swing up Solutions

Make the best use of wall covered space and accessibility by incorporating a Bi-Fold Lift Solution.





Vertical Bi-Fold Wall Unit fitted with the Servo Drive System

Vertical Bi-Fold Wall Unit

The ultimate in ease of use. This can be hand-operated or can be fitted with the Servo Drive System which opens the Bi-Fold Door at the touch of a button.

Features and benefits

One-touch open and close operation.
Variable stop ensures lift system remains in the desired position.





Upgrade your drawer system



The grey or white Antaro drawer box is supplied as standard across our collection. The smooth sided drawer adds to a contemporary design. Integrated soft close ensures silent and effortless closing with just a light touch.




This drawer box is linear and sleek in design, which provides a slim appearance in a contemporary grey finish. Integrated soft close ensures silent and effortless closing with just a light touch.



This wooden drawer box is the ultimate drawer box which gives a quality feel which complements the contemporary outer. Integrated soft close ensures silent and effortless closing with just a light touch.

Plastic cutlery inserts

Available in single drawer in 450 and 500mm depths, and with widths of 400 / 450 / 500 & 600mm or a double drawer of 800 / 900 & 1000mm wide with the option of a Beech knife block insert.







Standard white drawer with plastic cutlery insert

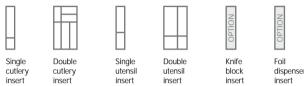


78

Orga-Line flexible cutlery inserts A**blum**i

There are two sizes of cutlery or utensil inserts which can be combined with options to create a drawer system which is individual to you and the size of your drawer. (Please speak to your retailer for more details)

Flexible inserts







Standard drawer with stainless

'ou can also add 'Options' to your utlery drawer with a knife holder

and the foil dispenser, making your cutlery drawer much more practical

steel cutlery inserts

Orga-Line knife block option Convenient and practical way to store knives.


Features & benefits Safe storage High quality stainless steel design



Features & benefits

 Clever pull and guillotine system High quality stainless steel design Natural Oak flexible cutlery inserts

The natural oak inserts consist of 3 standard sizes which can be combined with options to create a drawer system that is individual to you.



400mm (w) 450mm (w)

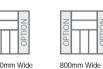


Options. Spice tray insert 200mm (w) Knife tray insert 200mm (w) Cling film tray insert 200mm (w)

Ingredient jar tray or film tray insert 200mm (w)

In addition you can then choose from any 200mm Extension 'Options' to suit drawers from 600 - 1200mm wide.

500mm (w





600mm Wide (400 + 1 Option)

(400 + 2 Options) (500 + 2 Options)



(400 + 3 Options)







Standard white drawer with natural oak cutlery insert



Wooden Drawer upgrade with natural oak cutlery insert including knife tray and ingredient options


This table shows what cutlery insert is compatible with your chosen drawer system.

| DRAWER SYSTEM | PLASTIC | # blum [®] Orga-Line STAINLESS STEEL | Ambia-Line ANTHRACITE | WOODEN |
|--------------------|---------|---|-----------------------|--------|
| Standard - Grey | • | \bullet | × | • |
| Standard - White | • | \bullet | × | • |
| Upgrade - Wooden | × | × | × | • |
| Upgrade - Legrabox | × | × | • | × |

Upgrade your pan drawer system



The grey or white Antaro drawer box is supplied as standard across our collection. The pan drawers square gallery design adds to a contemporary style. Integrated soft close ensures silent and effortless closing with just a light touch.



Legrabox Drawer Upgrade

blum

This drawer box is linear and sleek in design, which provides a slim appearance in a contemporary grey finish. Integrated soft close ensures silent and effortless closing with just a light touch.



Wooden Drawer Upgrade

This wooden drawer box is the ultimate drawer box which gives a quality feel which complements the contemporary outer. Integrated soft close ensures silent and effortless closing with just a light touch.

Choose from a selection of pan drawer options.



Standard white pan drawer with pan drawer management



Standard white pan drawer with pin board plate holders









Standard white pan drawer with recycling bin packs

Standard Pan Drawer with adjustable plate holders

Standard pan drawer with drawer management system

Also choose from a range of specialist drawer options



Sink drawer unit Sink drawer pull out unit creates space out of previously unused areas

Features and benefits

- Removable storage trays Clever u-shaped design doesn't interfere with plumbing or waste disposal units
- Soft close drawer mechanism



Pull-out waste bin

The pull-out waste bin makes separating your recycled waste easy and more fun.

Features and benefits Removable waste compartments • Soft close drawer mechanism

This table shows which specialist option is compatible with your chosen drawer system.

| DRAWER SYSTEM | SINK DRAWER | PULL-OUT WASTE BIN |
|--------------------|----------------|-----------------------|
| Standard - Grey | • | • |
| Standard - White | • | • |
| Upgrade - Wooden | × | • |
| Upgrade - Legrabox | • | • |

Midway Storage Solutions

Wall mountable midway storage elements that are neatly fitted to the wall or splashback. The basic element for this system is a wall fixed rail. The storage elements are easily attached either above or below the rail. These elements are simple to slot in and slide to wherever they are needed.

1. Universal Hanging Rail

This hanging rail is simple to fix to the wall anywhere in the kitchen to provide the extra space for your kitchen accessories.

Features & benefits • Stainless steel finish with end caps • One jointing connector Wall connectorsAll accessories mount from this



2. Foil Roll Holder

The perfect accessory for any kitchen, making it much easier to use the foil and film.

Features & benefits
Titanium grey finish
Integral foil and film cutter
Holds two rolls of either cling film or foil up to 330mm wide
Mounted from the bottom

6. Knife Block

A convenient place to store kitchen knives which are accessible.

Features & benefits
 Titanium grey finish
 Holds up to 7 knives Accommodates knives of all sizes
Mounted from the bottom



7. Paper Roll Holder

An accessible place to store and use paper towels.

Features & benefits • Titanium grey finish • Holds standard kitchen roll up to 295mm wide • Mounted from the bottom



8. Multi-Purpose Shelf

Practical storage for cooking oil, cooking ingredients and bottles.

Features & benefits Titanium grey finish
 Available in 3 heights 140mm, 200mm and 300mm
 Mounted from the bottom





3. Hook Rail Great for hanging any kitchen utensils.

Features & benefits

Titanium grey finish
Available in a 2 hook or a 6 hook version
Mounted from the bottom



4. Dish/Herb Pot

A great kitchen accessory ideal for herbs and spices.

Features & benefits Available in shallow and deep versions
Supplied with dividers for utensils



5. Top Mounted Towel Rail

An easily accessible place to store your kitchen towels.

Features & benefits Titanium grey finish
Mounted from the top



9. Top Mounted Shelf

Ideal storage for commonly used ingredients and utensils.

Features & benefits Titanium grey finish

- Mounted from the top



Media Solutions

devices and accessories.

with your kitchen. Please consult your Mereway partner for help with planning and specifications.



5 Intelligent infrared sensor

A discreet sensor gives you full control of all your media devices operated by single or multiple remotes even when the door is closed.

6 Shelving Units

Sleek and unobtrusive aluminium shelves designed to interlock into the aluminium system can be used for speaker, docking systems or ornaments.

Base cabinet with integrated electric fire

A stylish contemporary electric fire with integral flame effect.

8 Base cabinet for technology storage

Beautifully conceals all of your audio, media and gaming devices in a specially ventilated cabinet with a fold down door.

Lighting Solutions Planning lighting into your kitchen creates mood and solves practical lighting solutions.

CONTRACTOR DESCRIPTION OF THE OWNER PROPERTY OWN

abenessana and a second s

Under Cabinet Lighting

Prismatic LED Downlight

- · High quality slimline silver flat pad
- Cool white or warm white light
- Fully diffused for even light distribution in attractive slimline case

HD LED Surface Light

- High quality stainless steel
- Cool white or warm white light
- Can be operated by remote control Can be surface mounted or recessed
- Long lamp life

Quadra Plus LED Light

- High quality aluminiumCan be fitted to under cabinet and also over cabinet
- Cool white or warm white light
- Each bar has an integrated on/off touch switch. The touch switch illuminates blue when the lights are off for visibility
- The lens on this light, create an even spread of light
- Long lamp life and low energy consumption

2 Plinth Lighting

Round Plinth Lights

- 4 x LED clear lights
- Cool white or warm white light Create a stunning spot light
- effect around your plinth
- Can be operated by remote control

Long lamp life

Square Plinth Lights

- Cool white or warm white light
- Create a stunning effect around your
- plinth with square plinth lights Can be operated by remote control
- Long lamp life



Live life the Mereway

• LED Flexible Strip Lighting

- Can be used almost anywhere around the kitchen
- Cool white or warm white light
- Long lamp life and low energy consumption

Down Lighting Solutions

- High quality stainless steel Cool white light
- Slim LED light Cool white light

Other Lighting Solutions

Power and USB Pod

- High quality aluminium or stainless steel
- Perfect solution for island units
- 2 USB ports available for mobile phone & IPod charging
- Specially designed chrome handle makes it simple to pull the fitting out.
- Visible plugs and unsightly cables will no longer be seen, the USB Pod can be retracted fully whilst products are still plugged in.



In Drawer Lighting

HD LED Drawer Lighting

- Illuminates Pan Drawer
- Cool white light
- Built in sensor, the light will come on once the drawer is opened and switch off as soon as the drawer is closed.
- Long lamp life and energy efficient

Select your door finish

Futura/Lastra Matt Woodgrain



Futura/Lastra Gloss Acrylic



White Gloss Light Grey Gloss Cashmere Gloss





















Futura/Lastra Matt Painted

Futura/Lastra Plain Silk Foil



Cashmere*** Light Grey** Graphite**

Futura/Lastra Gloss Painted



Glazed Feature Doors



Clear Glazed Smoked Glazed Bronze Glazed Gun Metal Wired Glazed



Reverse Door Finishes

- * = The reverse of these doors are finished in a matching colour The reverse of these doors are finished in pale grey
- *** = The reverse of these doors are






Futura/Lastra Supermatt



Futura/Lastra Matt Designer



Futura/Lastra Gloss Designer



Segreto Matt Painted



Segreto Gloss Painted



Colourse fies

Available when you choose:



Futura/Lastra Painted Veneer Oak



From a collection of 25 carefully chosen colours you can create beautiful harmonious colour palettes.

On the opposite page we have shown just four possible palettes each created using just four colours and a suggested complementary colour.

Many more are possible. The choice is yours.



Here are the 5 colours that complete the collection that are not shown opposite.





Worktop Solutions

Our UrbanTop range will create a truly continental look and feel with matching cabinets and panels to give a coordinated look in your kitchen.

UrbanTop 38mm laminate worktops are an alternative to natural or solid surface worktops, practical and authentic these worktops are available in a variety of colours and finishes to suit every taste, please turn to page 86 to view all our finishes.



1 Matching Cabinets

A selection of our worktop finishes are available in cabinets allowing you to create a seamless coordinated look.

Butchers Block Edging

Butchers block adds the perfect finish to woodgrain worktops that creates an authentic impression of a solid piece of timber.

End Panels

These panels are used to create a 'goal post' effect by encasing the units to provide a truly contemporary kitchen.

Framing

End panels can be used to encase units, this creates a uniformed and contemporary style for any modern kitchen.

Upstands

A cost effective alternative to tiling. You can mix and match to create the perfect combination of colour and material in your kitchen.

Wall Panelling

A contemporary alternative to tiling, a feature wall can be designed to create a seamless look - which is easier to maintain with minimal hassle and up keep required.

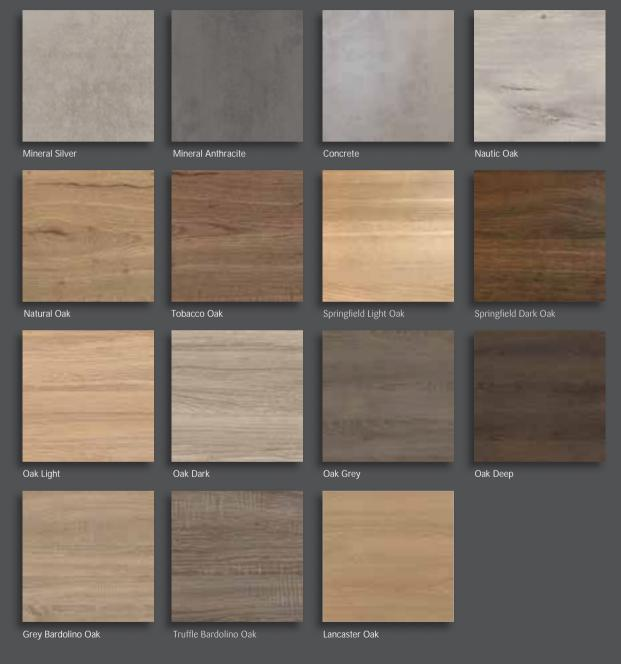
Cut & edged panels

Panels can be cut and edged to create breakfast bars and provide a practical element to a kitchen.

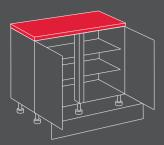
Choose your worktop finish

UrbanTop laminate worktops provide the essential combination of functional performance and creative flexibility to ensure your kitchen will look it's best.

Laminate worktops







A fantastic alternative to natural worktops and solid surface, great looking and a hard wearing option that won't let your kitchen design down in any way. They are stain, heat and impact resistant and available in a variety of colours and finishes to suit every taste.

Worktop Specifications

| Thickness | 38mm |
|--------------------------------|--|
| Number of finishes | 15 |
| Widths | 1,500 to 3,000mm |
| Standard Depths | 640, 940 & 1,200mm |
| Edging thickness | 1.5mm Edged all round |
| Worktop Edging | Matching Worktop Finish in Linear or Plain |
| End Finishing for Woodgrain | Butchers Block End Grain |
| Cut & Edged | Up to 3,000 x 1,200mm |

Butchers Block



To create an authentic 'real wood' look UrbanTop have developed an 'End Grain' effect edging we call Butchers Block that is applied to the worktops at both ends giving the impression of real timber.



5 Year Guarantee

e're so confident that you won't be disappointed with the ality of our worktops that they come with a 5 year guarantee!

Durability

The laminate surfaces are designed to withstand the stresses & strains of daily life, due to their high resistance against scratches and impact. Compared to real timber, our worktops are less prone to fading and changes after being exposed to direct sunlight. They are incredibly easy to look after, and unlike solid wood or stone surfaces, require minimal maintenance or repair.

Stain Resistance

To remove those hard stains such as red wine and coffee, simply use a damp cloth & mild surface cleaner to easily remove in minutes.

Impact Resistance

Every now and then, items stored away in cupboards can fall onto the surfaces. Our high density worktops are designed to withstand the impact of such items.

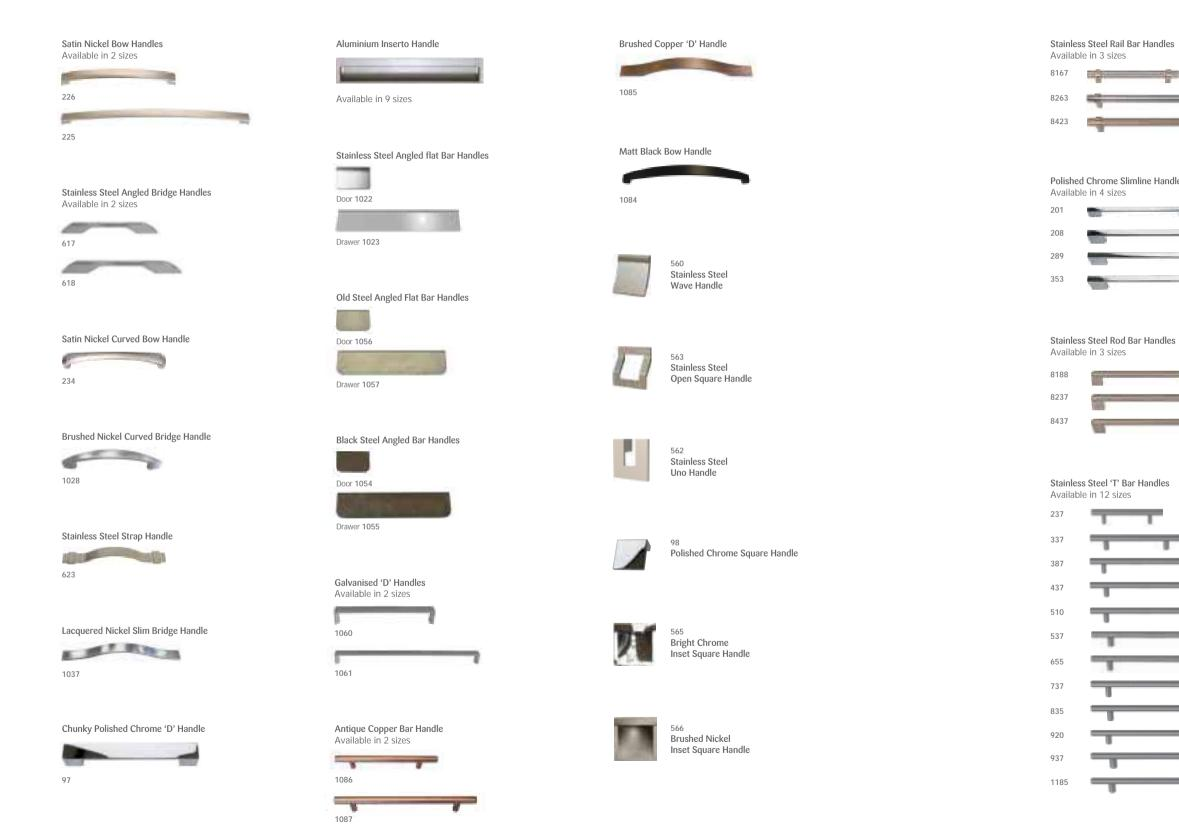
Heat Resistance

UrbanTop worktops have been rigorously tested against surface temperatures of up to 180 degrees and are designed to cope with the daily demands of a busy kitchen. We do however recommend the use of heat deflector plates above all built under ovens and dishwashers to protect the underside of the worktop surface.

Lightfastness


Unlike real timber, our laminate worktops are significantly less prone to fading and changes in colour caused from exposure to sun light.

Handle choices




Choosing the right handle for your Lastra door enables you to make an individual statement about you and your kitchen.

Davide ad Nikelia L David Landlar



| 7237 7337 7437 7537 7655 Brushed Nickel Slimline Handles Available in 4 sizes 1001 1002 1003 1004 Brushed Nickel Cylinder Bar Handles Available in 3 sizes 1005 1006 1006 1007 Stainless Steel Slender Bridge Handles Available in 3 sizes 1020 1030 Clainless Steel Slender Bridge Handles Available in 3 sizes 1020 1030 | | ble in 6 sizes |
|---|--------------------|---|
| 7337 7437 7537 755 Brushed Nickel Slimline Handles Available in 4 sizes 1002 1003 1004 Brushed Nickel Cylinder Bar Handles Available in 3 sizes 1006 1007 Stainless Steel Slender Bridge Handles Available in 3 sizes 1006 1007 Stainless Steel Slender Bridge Handles Available in 3 sizes 1019 102 1030 1031 1031 1031 1031 1031 1031 1031 1031 1031 1031 1031 1031 1031 1031 104 105 105 106 107 107 108 109 109 109 100 < | 7188 | |
| 7437 7537 7655 Brushed Nickel Slimline Handles Available in 4 sizes 1002 1003 1004 Brushed Nickel Cylinder Bar Handles Available in 3 sizes 1005 1006 1007 Stainless Steel Slender Bridge Handles Available in 3 sizes 1030 1031 Other Steel Slender Bridge Handles Available in 3 sizes 1030 1031 Charles Steel Slender Bridge Handles Available in 3 sizes 1030 1031 Charles Steel Slender Bridge Handles Available in 3 sizes 1030 1031 Knurled Bar Handles | 7237 | |
| 7537 7655 Brushed Nickel Slimline Handles Available in 4 sizes 1001 1002 1003 1004 Brushed Nickel Cylinder Bar Handles Available in 3 sizes 1005 1006 1007 Stainless Steel Slender Bridge Handles Available in 3 sizes 1029 1030 Stainless Steel Slender Bridge Handles Available in 3 sizes 1029 1030 1031 Stainless Handles | 7337 | |
| 7655 Brushed Nickel Slimline Handles Available in 4 sizes 100 1002 1003 1004 Brushed Nickel Cylinder Bar Handles Available in 3 sizes 1005 1006 1007 Stainless Steel Slender Bridge Handles Available in 3 sizes 1029 1030 1031 Knurled Bar Handles | 7437 | |
| Brushed Nickel Slimline Handles Available in 4 sizes 100 1003 1004 Brushed Nickel Cylinder Bar Handles Available in 3 sizes 1005 1006 1007 Stainless Steel Slender Bridge Handles Available in 3 sizes 102 103 1031 | 7537 | |
| Available in 4 sizes 1001 1002 1003 1004 Brushed Nickel Cylinder Bar Handles Available in 3 sizes 1005 1006 1007 Stainless Steel Slender Bridge Handles Available in 3 sizes 1029 1030 1031 Knurled Bar Handles | 7655 | |
| Available in 4 sizes 1001 1002 1003 1004 Brushed Nickel Cylinder Bar Handles Available in 3 sizes 1005 1006 1007 Stainless Steel Slender Bridge Handles Available in 3 sizes 1029 1030 1031 Knurled Bar Handles | | 1 |
| Available in 4 sizes 1001 1002 1003 1004 Brushed Nickel Cylinder Bar Handles Available in 3 sizes 1005 1006 1007 Stainless Steel Slender Bridge Handles Available in 3 sizes 1029 1030 1031 Knurled Bar Handles | | |
| 1002 1003 1004 Brushed Nickel Cylinder Bar Handles Available in 3 sizes 1005 1006 1007 Stainless Steel Slender Bridge Handles Available in 3 sizes 1029 1030 1031 Knurled Bar Handles | | |
| 1003 1004 Brushed Nickel Cylinder Bar Handles Available in 3 sizes 1005 1006 1007 Stainless Steel Slender Bridge Handles Available in 3 sizes 1029 1030 1031 Knurled Bar Handles | 1001 | |
| 1004 Brushed Nickel Cylinder Bar Handles Available in 3 sizes 1005 1006 1007 Stainless Steel Slender Bridge Handles Available in 3 sizes 1029 1030 1031 Knurled Bar Handles | 1002 | |
| Brushed Nickel Cylinder Bar Handles Available in 3 sizes 1005 1006 1007 Stainless Steel Slender Bridge Handles Available in 3 sizes 1029 1030 1031 Knurled Bar Handles | 1003 | |
| Available in 3 sizes 1005 1006 1007 Stainless Steel Slender Bridge Handles Available in 3 sizes 1029 1030 1031 Knurled Bar Handles | 1004 | |
| 1005 1006 1007 Stainless Steel Slender Bridge Handles Available in 3 sizes 1029 1030 1031 Knurled Bar Handles | Brushe Availat | d Nickel Cylinder Bar Handles Die in 3 sizes |
| 1007 Stainless Steel Slender Bridge Handles Available in 3 sizes 1029 1030 1031 Knurled Bar Handles | 1005 | |
| Stainless Steel Slender Bridge Handles Available in 3 sizes 1029 1030 1031 Knurled Bar Handles | 1006 | |
| Available in 3 sizes 1029 1030 1031 Knurled Bar Handles | 1007 | |
| Available in 3 sizes 1029 1030 1031 Knurled Bar Handles | | |
| Available in 3 sizes 1029 1030 1031 Knurled Bar Handles | | |
| 1030 1031 Knurled Bar Handles | Stainle Availat | ss Steel Slender Bridge Handles ble in 3 sizes |
| 1031 Knurled Bar Handles | 1029 | |
| Knurled Bar Handles | 1030 | |
| | 1031 | |
| | | |
| | | |
| | | |



| Available in 3 sizes | |
|---|--------|
| | |
| 300 | |
| | |
| 301 | |
| 302 | |
| | |
| Brushed Nickel Wrap Over Handles Available in 3 sizes | |
| | \sim |
| 303 | |
| | |
| 304 | |
| | |
| 305 | |
| 1091 | |
| | |
| 1092 | |
| | |
| 1092 | |
| 1092 | |
| 1092 1093 Black Wrap Over Handles | |
| 1092 1093 Black Wrap Over Handles | |
| 1092 1093 Black Wrap Over Handles Available in 3 sizes | |
| 1092 1093 Black Wrap Over Handles Available in 3 sizes | |
| 1092 1093 Black Wrap Over Handles Available in 3 sizes 1078 | |
| 1092 1093 Black Wrap Over Handles Available in 3 sizes | |
| 1092 1093 Black Wrap Over Handles Available in 3 sizes 1078 | |
| 1092 1093 Black Wrap Over Handles Available in 3 sizes 1078 1079 1080 Bronze Wrap Over Handles | |
| 1092 1093 Black Wrap Over Handles Available in 3 sizes 1078 1079 1080 Bronze Wrap Over Handles | |
| 1092 1093 Black Wrap Over Handles Available in 3 sizes 1078 1079 1080 Bronze Wrap Over Handles Available in 3 sizes | |

1096

Cucina Cabinet



With extensive experience in both development and design, we are proud to offer one of the most highly specified cabinets available. All our kitchens are made to fulfil your individual order, and are manufactured to the very highest of standards.

Our quality drawer boxes are fully extendable allowing unrestricted access to the contents, and our 'soft close' system cushions both doors and drawers protecting fingers, cabinets and contents.

Choose from handles, plinths, feature leg systems and end panels to complete the look.

13 reway

Benefits:

- Rigid glue and dowel construction in 19mm high density material
- 2. Colour co-ordinated exterior/interior
- 3. Co-ordinated solid 19mm top shelf for extra rigidity
- 4. Co-ordinated solid 8mm back panels in all units
- 5. Concealed adjustable fixing brackets to attach unit securely to wall
- 6. 47mm working void for easy access to electrical and plumbing services
- 7. Drawer boxes with full extension and integrated Blum 'soft close' system
- 8. 110° Blum® Integrated Soft Close Clip-on Hinges for easy installation and adjustment
- 9. Adjustable shelves 1 in Drawline, 2 in Hi-Line - supported by stainless steel shelf pegs
- **10.** Adjustable high quality legs to compensate for uneven floors
- 11. Robust thermoplast in ABS edging on all cabinet edges.
- 12. Integrated door buffers
- **13**. 10 year Guarantee on all cabinets

Mereway Cabinet The Ultimate Test!

We have created a film of a tank crushing one of our kitchens to show you how strong they really are.



To view the film please visit www.mereway.co.uk





Live life the Mereway

it's all about...



... the detail,

- Bespoke and hand made
- Finest quality materials and hand painted
- Traditional in-frame craftsmanship.









TOWN&Country

• Inspired by cosmopolitan culture Combinations of textures, colours and finishes.



To request one of these brochures please ask your retailer or visit www.mereway.co.uk

MerewayKitchens®

Mereway Kitchen

Please note: Due to photographic & printing processes some colours may not be a true representation of the product. Please see sample for actual colour.

We reserve the right to make changes to design and specifications without prior notice. The images may show optional accessories which do not form part of the standard specification. Colour reproduction: We take great care in the photography of products illustrated, however due to variables in the photographic and printing processes, colours may vary from actual product. All copyright is reserved. Any person or company reproducing the same in part or whole, without permission will be liable to prosecution. Mereway Kitchens[®]

Live life the Mereway

www.mereway.co.uk

Acknowledgements: ©Hi Macs surfaces, ©Karndean flooring, ©Britannia Appliances, ©Best Cooker Hoods, ©Blanco Sinks and Taps, ©Caple, ©Dixon Turner Wall Coverings, ©Fisher & Paykel Appliances, ©Siemens Appliances, ©Blum and ©Kessebohmer

Please note: Due to photographic & printing processes some colours may not be a true representation of the product. Please see sample for actual colour.

We reserve the right to make changes to design and specifications without prior notice. The photographs may show optional accessories which do not form part of the standard specification. **Colour reproduction:** We take great care in the photography of products illustrated, however due to variables in the photographic and printing processes, colours may vary from actual product. All copyright is reserved. Any person or company reproducing the same in part or whole, without permission will be liable to prosecution.

